

Weekly Landscape

October 3, 2021

To learn more about the ETF Action All-Star Indexes, please visit https://www.etfaction.com/indexes/etf-all-stars

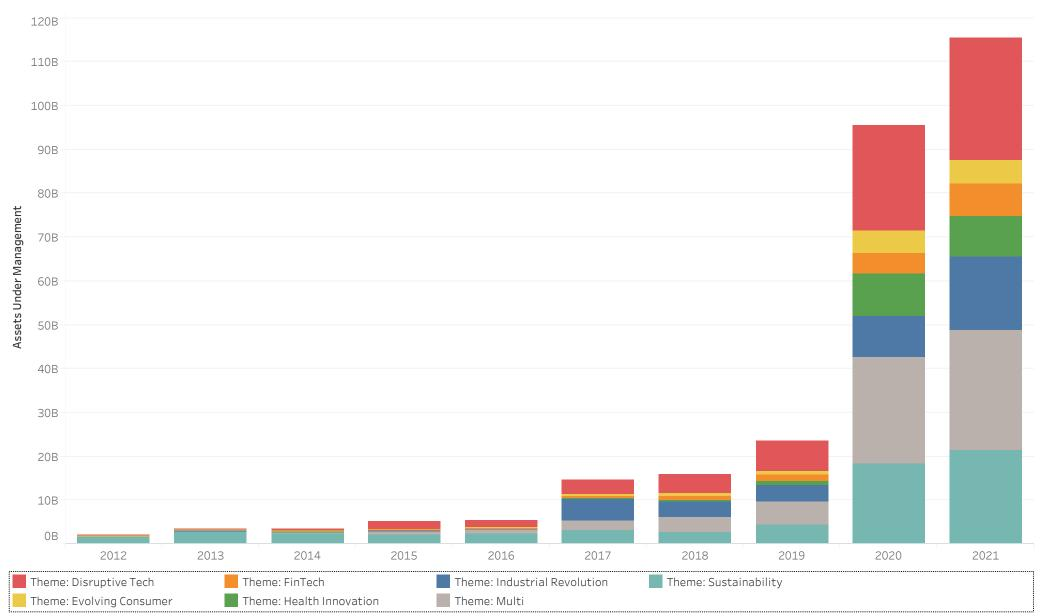
For information on investing in the Amplify Thematic All-Stars ETF (MVPS), please visit https://amplifyetfs.com/mvps

Powered By:





Annual AUM Growth

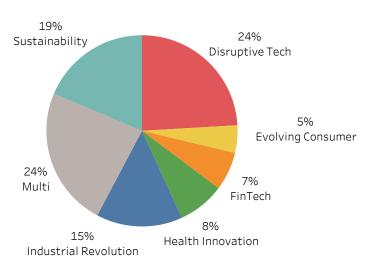


^{*}Thematic landscape data is represented by ETF universe used for the ETF All-Stars Thematic Composite using the ETF Action Classification System. ETFs classified as Sub-asset class Equity > Thematic composite ETFs > Market U.S. or Global, ex-cannabis. Excludes inverse funds. **Flows delayed one day.





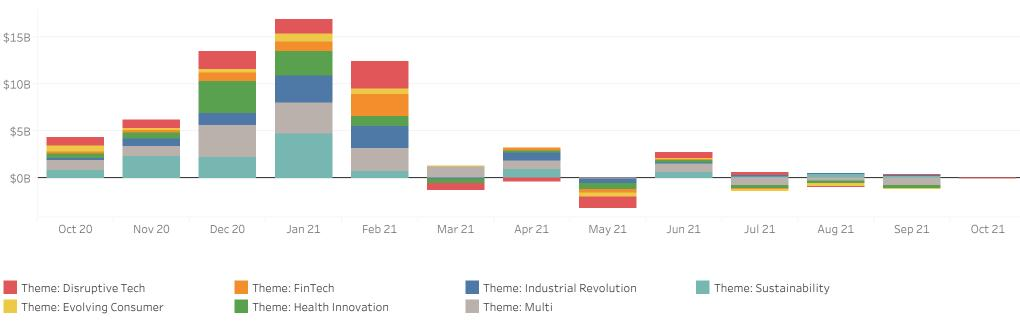
Thematic AUM Makeup



Landscape Assets & Flows

Segment	Funds	AUM	1 Week	3 Month	6 Month	1 Year
Disruptive Tech	28	\$27,770M	(\$158M)	\$350M	(\$614M)	\$6,674M
Evolving Consumer	23	\$5,405M	\$51M	(\$498M)	(\$885M)	\$1,858M
FinTech	14	\$7,521M	(\$41M)	(\$301M)	(\$199M)	\$4,620M
Health Innovation	14	\$9,165M	(\$95M)	(\$813M)	(\$891M)	\$6,956M
Industrial Revolution	22	\$16,818M	(\$36M)	\$556M	\$801M	\$8,447M
Multi	25	\$27,264M	(\$552M)	(\$1,614M)	(\$1,215M)	\$12,016M
Sustainability	32	\$21,514M	(\$76M)	\$424M	\$1,774M	\$12,549M
Grand Total	158	\$115,457M	(\$907M)	(\$1,897M)	(\$1,229M)	\$53,119M

Monthly Flows

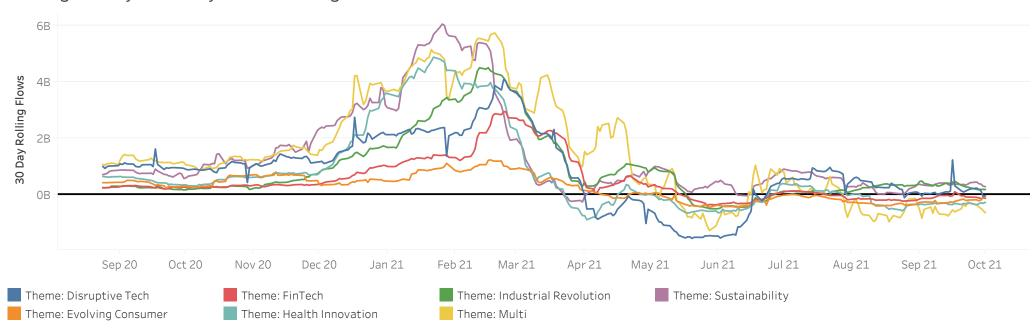


^{*}Thematic landscape data is represented by ETF universe used for the ETF All-Stars Thematic Composite using the ETF Action Classification System. ETFs classified as Sub-asset class Equity > Thematic composite ETFs > Market U.S. or Global, ex-cannabis. Excludes inverse funds. **Flows delayed one day.





Rolling 30 Day Flows By Thematic Segment



Weekly Flows Leaders

Weekly Flows Laggards

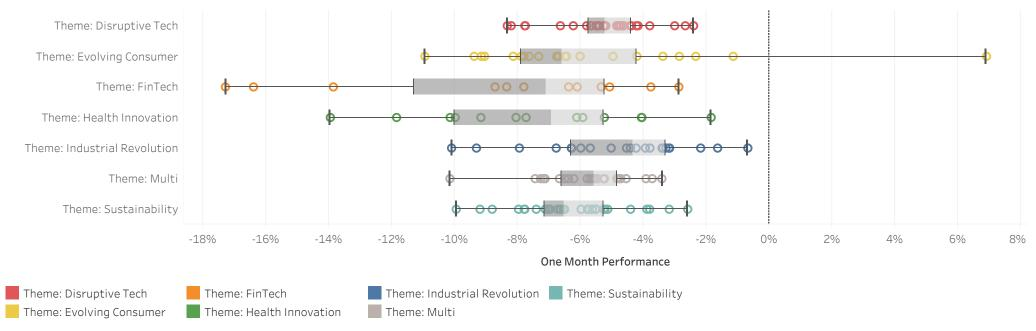
		AUM	1 Week			AUM	1 Week
PAWZ	ProShares Pet Care ETF	\$345M	\$66M	ARKK	ARK Innovation ETF	\$21,124M	(\$680M)
AWAY	ETFMG Travel Tech ETF	\$306M	\$30M	ARKG	ARK Genomic Revolution ETF	\$7,602M	(\$173M)
FIW	First Trust Water ETF	\$1,334M	\$17M	ARKW	ARK Next Generation Internet ETF	\$5,453M	(\$163M)
CLOU	Global X Cloud Computing ETF	\$1,402M	\$15M	ARKF	ARK Fintech Innovation ETF	\$3,453M	(\$63M)
ROBT	First Trust Nasdaq Artificial Intelligence & Robot	\$266M	\$13M	PBW	Invesco WilderHill Clean Energy ETF	\$1,866M	(\$51M)
CIBR	First Trust NASDAQ Cybersecurity ETF	\$4,997M	\$13M	ARKQ	ARK Autonomous Technology & Robotics ETF	\$2,626M	(\$32M)
ANEW	ProShares MSCI Transformational Changes ETF	\$48M	\$12M	TAN	Invesco Solar ETF	\$3,033M	(\$32M)
GRID	First Trust Nasdaq Clean Edge Smart GRID Infras	\$573M	\$10M	IBUY	Amplify Online Retail ETF	\$1,000M	(\$29M)
LIT	Global X Lithium & Battery Tech ETF	\$4,838M	\$10M	WCLD	WisdomTree Cloud Computing Fund	\$1,376M	(\$21M)
BOTZ	Global X Robotics & Artificial Intelligence ETF	\$2,906M	\$9M	DRIV	Global X Autonomous & Electric Vehicles ETF	\$1,124M	(\$15M)

^{*}Thematic landscape data is represented by ETF universe used for the ETF All-Stars Thematic Composite using the ETF Action Classification System. ETFs classified as Sub-asset class Equity > Thematic composite ETFs > Market U.S. or Global, ex-cannabis. Excludes inverse funds. **Flows delayed one day.





One Month Performance Ranges - Box & Whisker Plot



One Month Performance Leaders

One Month Performance Laggards

		1 Mo	YTD			1 Mo	YTD
AWAY	ETFMG Travel Tech ETF	6.91%	12.97%	вксн	Global X Blockchain ETF	-17.28%	
SHLD	Victoryshares Protect America ETF	-0.68%	12.75%	DAPP	VanEck Digital Transformation ETF	-16.39%	
BETZ	Roundhill Sports Betting & iGaming ETF	-1.14%	20.47%	ARKG	ARK Genomic Revolution ETF	-13.94%	-19.73%
ROKT	SPDR S&P Kensho Final Frontiers ETF	-1.64%	5.33%	BITQ	Bitwise Crypto Industry Innovators ETF	-13.85%	
CNCR	Loncar Cancer Immunotherapy ETF	-1.84%	-3.66%	GERM	ETFMG Treatments Testing and Advancements ETF	-11.84%	26.00%
UFO	Procure Space ETF	-2.18%	20.27%	NERD	Roundhill BITKRAFT Esports & Digital Entertainment ETF	-10.94%	-15.46%
HLGE	Hartford Longevity Economy ETF	-2.33%		ARKK	ARK Innovation ETF	-10.14%	-10.70%
QTUM	Defiance Quantum ETF	-2.40%	21.87%	GNOM	Global X Genomics & Biotechnology ETF	-10.14%	-6.56%
EVX	VanEck Environmental Services ETF	-2.59%	20.75%	REMX	VanEck Rare Earth/Strategic Metals ETF	-10.09%	56.59%
BIGY	Defiance Next Gen Big Data ETF	-2.67%		HELX	Franklin Genomic Advancements ETF	-9.98%	15.95%

^{*}Thematic landscape data is represented by ETF universe used for the ETF All-Stars Thematic Composite using the ETF Action Classification System. ETFs classified as Sub-asset class Equity > Thematic composite ETFs > Market U.S. or Global, ex-cannabis. Excludes inverse funds. **Flows delayed one day.





Monthly Performance

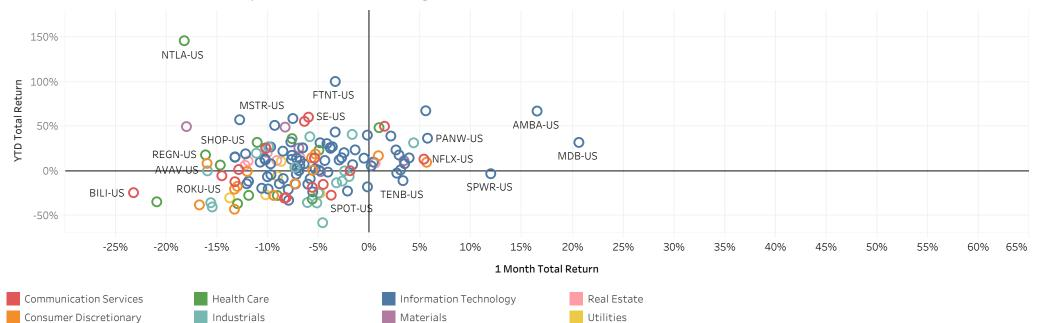
November 2020	December 2020	January 2021	February 2021	March 2021	April 2021	May 2021	June 2021	July 2021	August 2021	September 2021	MTD
22.06%	14.32%	14.45%	7.23%	-2.07%	7.71%	-0.69%	16.14%	3.29%	8.18%	-5.88%	4.18%
20.98%	10.18%	10.83%	4.15%	-3.99%	5.59%	-0.79%	9.97%	2.90%	5.16%	-6.40%	1.48%
20.55%	9.49%	9.22%	-0.61%	-4.30%	3.12%	-1.31%	9.04%	-0.88%	4.99%	-6.42%	1.22%
16.31%	8.97%	6.88%	-2.38%	-4.42%	3.00%	-2.54%	8.18%	-2.03%	4.00%	-6.47%	1.14%
14.10%	8.86%	6.23%	-3.06%	-5.26%	1.77%	-3.70%	6.48%	-3.92%	3.90%	-6.68%	0.47%
12.74%	7.78%	0.62%	-7.80%	-5.35%	1.50%	-5.55%	6.03%	-5.99%	1.02%	-9.85%	0.16%
10.32%	5.48%	-2.86%	-8.82%	-6.26%	-6.76%	-7.87%	4.60%	-6.90%	0.59%	-11.25%	-0.05%
Evolving Consumer Disruptive Tech Sustainability Industrial Revolution Thematic Composite Health Innovation FinTech											

Standardized Performance

	1 Month	3 Month	6 Month	YTD	1 Year	3 Year Annualized 5 Year	r Annualized Inception*
Thematic Composite	-6.35%	-2.62%	3.91%	3.01%	27.11%	31.04%	29.79%
Disruptive Tech	-5.71%	2.66%	15.77%	11.21%	31.84%	23.70%	27.46%
Evolving Consumer	-6.04%	-9.91%	-6.72%	2.48%	18.31%	25.09%	28.09%
FinTech	-8.92%	-2.56%	0.75%	3.03%	16.56%	16.14%	24.70%
Health Care Innovation	-12.02%	-14.02%	-6.74%	-10.40%	18.32%	17.77%	21.28%
Industrial Revolution	-6.61%	1.94%	8.00%	19.21%	60.67%	25.75%	27.43%
Sustainability	-6.61%	-8.92%	-11.29%	-12.88%	26.16%	44.99%	33.64%



ETF All-Stars Thematic Composite Index Holdings: 1 Month vs YTD Performance



Thematic All-Stars Weekly Leaders

Thematic All-Stars Weekly Laggards

Ticker	Holding	Weight	Week To Date	YTD	Ticker	Holding	Weight	Week To Date
SPWR-US	SunPower Corporation	0.43%	12.08%	-3.00%	PLTR-US	Palantir Technologies Inc. Class A	0.54%	-14.81%
JKS-US	JinkoSolar Holding Co., Ltd. Sponsored ADR	0.28%	11.88%	-23.44%	NET-US	Cloudflare Inc Class A	1.01%	-11.80%
EA-US	Electronic Arts Inc.	0.21%	10.54%	0.35%	U-US	Unity Software, Inc.	1.03%	-11.44%
HPE-US	Hewlett Packard Enterprise Co.	0.23%	9.02%	26.38%	NXPI-US	NXP Semiconductors NV	0.60%	-10.98%
DQ-US	Daqo New Energy Corp Sponsored ADR	0.35%	7.60%	0.96%	MELI-US	MercadoLibre, Inc.	0.40%	-10.81%
FSLR-US	First Solar, Inc.	1.68%	5.95%	-2.38%	REGN-US	Regeneron Pharmaceuticals, Inc.	0.24%	-10.66%
ARRY-US	Array Technologies Inc	0.32%	4.68%	-58.04%	XYL-US	Xylem Inc.	0.47%	-10.56%
CONE-US	CyrusOne Inc.	0.23%	4.56%	8.98%	NTLA-US	Intellia Therapeutics, Inc.	0.35%	-10.11%
VMW-US	VMware, Inc. Class A	0.87%	4.36%	8.31%	A-US	Agilent Technologies, Inc.	0.23%	-9.52%
ATVI-US	Activision Blizzard, Inc.	0.28%	4.34%	-15.01%	SNAP-US	Snap, Inc. Class A	0.54%	-9.46%

^{*}Thematic landscape data is represented by Sub-asset class Equity > Thematic composite ETFs according to the ETF Action Classification System. Excludes inverse funds. **Flows delayed one day.



YTD
3.31%
51.31%
-17.76%
22.34%
-0.45%
18.15%
20.04%
146.43%
32.23%
50.29%



Definitions & Disclosures

Index First Value Date is Dec 31 2016. The index Launch Date is Jun 11 2021. All information for an index prior to its Launch Date is hypothetical back-tested, not actual performance, based on the index methodology in effect on the Launch Date.

Index performance calculated by Indxx. Past performance is no guarantee of future performance. Investors cannot invest directly in an index, the performance of an index does not represent any actual transactions and its performance does not reflect the deduction of any fees or expenses associated with actual investing. To learn more about the All-Star indexes and their respective methodologies, please visit www.etfaction.com/etf-all-stars

Full terms of service, including terms of use, copyrights, and disclaimers are available at https://www.etfaction.com/termsofuse.

Disclaimer of Warranties

Except for the express warranties set forth in the terms of service, all services, including all ETF Action materials, are provided on an "as is," "where is" basis, and ETF Action and its licensors disclaim all representations or warranties, express or implied as to the services. ETF Action and its licensors specifically disclaim all implied warranties of merchantability, fitness for a particular purpose, title and non-infringement, and all warranties arising from course of dealing, usage or trade practice. Without limiting the foregoing, ETF Action and its licensors make no warranty of any kind that the services or ETF Action materials, or any products or results of the use thereof, will meet customer's or any other person's requirements, operate without interruption, achieve any intended result, be compatible or work with any software, system or other services, or be secure, accurate, complete, timely, free of harmful code or error free. All third-party materials are provided "as is" and any representation or warranty of or concerning any third-party materials is strictly between customer and the third-party owner or distributor of the third-party materials.

Data Reliability and Definitions

ETF Action, Inc. believes the information herein to be accurate (at time of publication) and was obtained from reliable sources, but makes no guarantees with respect to its accuracy. Performance, risk and technical data (moving averages, relative performance, RSI) calculated for specified periods using ETF market price which may differ from net asset value (NAV).

© Copyright ETF Action, Inc. All Rights Reserved.

ETF Action is an independent technology and research firm focused on helping advisors build better portfolios, create engaging experiences with their clients, and navigate the vast ETF landscape.



ETF Action is an independent technology and research firm focused on helping advisors build better portfolios, create engaging experiences with their clients, and navigate the vast ETF landscape.

Contact us at:

team@etfaction.com

